



GUIDING FAMILIES THROUGH THEIR AUTISM JOURNEY

Reinforcement

- Please chat questions into the chat box
- You will be directed to a copy of the Powerpoint, recording, and other resources at the end

Setting Up Situations for Success

- 1. Understand the ABC's of Behavior
- 2. Be aware of your words
- 3. Set up the environment for success *before* challenges occur
- 4. Teach your child what they CAN or SHOULD do



1. Understand The

A-B-C's of Behavior

Antecedent

What happens immediately before a behavior and can be changed to increase or decrease the


<u>B</u>

Behavior

The actions displayed by a person in response to his/her environment. Observable and measurable

Consequence

What occurs immediately after the behavior and can increase or decrease the chance of the behavior happening in the future.



Tips for Reinforcement

Understand:

- 1. What is reinforcement
- 2. What motivates your child
- 3. How to identify reinforcers
- 4. How to use reinforcement to increase appropriate behaviors



1. What is Reinforcement

An item or an event that follows a behavior (Consequence) that increase the chance the behavior will happen again.









2. What motivates your child?





- Access to an item, activity, or attention
- Escape from/ avoidance of an item, activity, or attention

3. Identifying Reinforcers

Reinforcers should be:

Convenient



Not freely available



Easily consumed





Delivering Reinforcement

Immediacy



Consistency



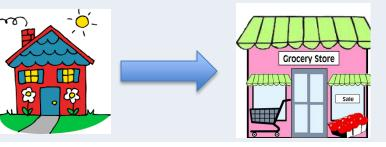
Variety







Generalization

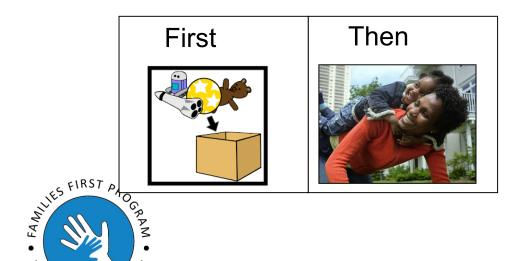




Communicating Reinforcement

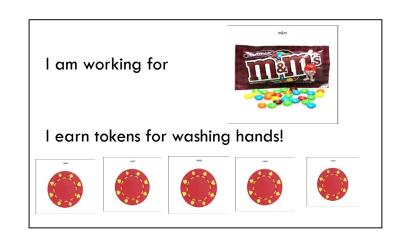
First-Then Board

 □ A visual display of what will happen after completion of a desired behavior



Token Economy

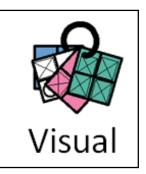
□ A visual display of progress toward a reinforcer

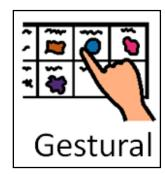


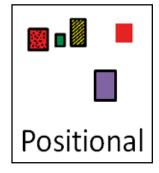


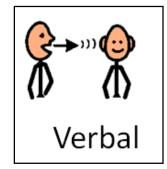
Prompting

- Give cue/help to promote desired behaviors
- Prompts should be purposeful based on your child & task
- Prompted responses
 should still be reinforced!

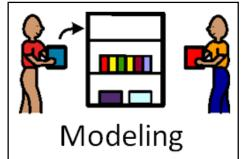


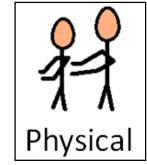












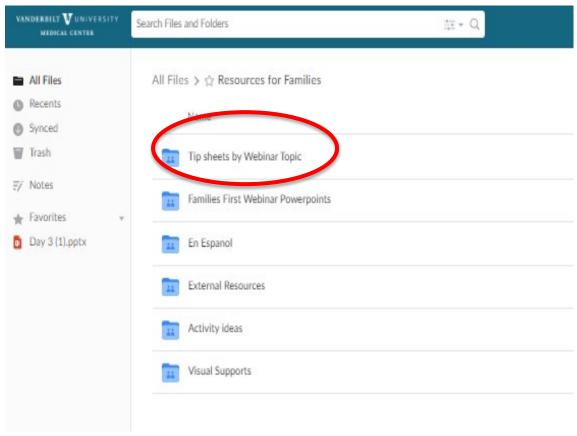
Tips for Reinforcement

Understand:

- 1. What is reinforcement
- 2. What motivates your child
- 3. How to identify reinforcers
- 4. How to use reinforcement to increase appropriate behaviors



BOX Folder Resources





All Tip Sheets related to today's webinar are in the "Reinforcement Tips" Folder

For more detailed behavior info:

Register for a FREE account

https://triad.vkclearning.org/



Register | Login



Welcome to Vanderbilt Kennedy Center TRIAD Online Learning

If you are already a Registered Learner, please Login.
If you are new to Vanderbilt Kennedy Center TRIAD, please Register.







CLICK HERE





Early Childhood Services (Pre-K)

CLICK HERE





School-Age Services (K-12)

CLICK HERE





Caregivers

CLICK HERE





Open

THEN

Setting Up Situations for Success

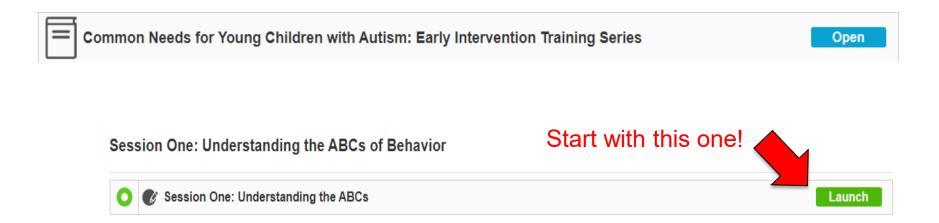
Launch

Responding to Your Child

Launch



OR



THEN continue here for more information on challenging behaviors

Early Intervention: Challenging Behavior Series



Resources

Fill out the Evaluation:

https://redcap.link/FFwebinareval

Email us with questions: families.first@vumc.org

To access:

- Resources connected to webinars (including copy of PowerPoint):
 - https://vumc.box.com/s/gppblei8966g7lsmsoblpf fjikic10q0
- Information on upcoming webinars and webinar recordings:
 - https://vkc.vumc.org/vkc/triad/covid19/
- Ongoing opportunities:
 - https://www.facebook.com/VKCTRIAD

